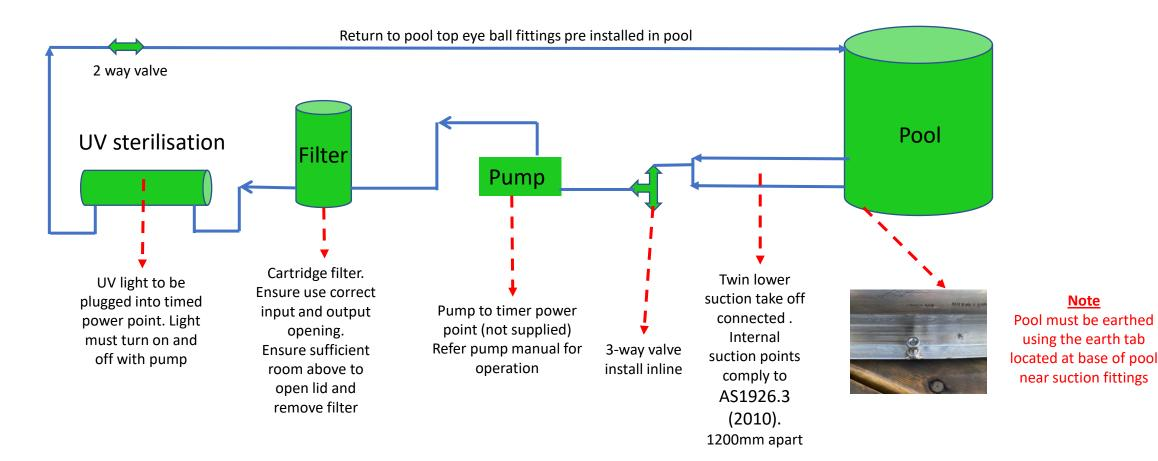

Plunge Pool Recirculation – Layout plan


- > Can be bunched up closer under a deck and valves located in convenient positions
- Keep in mind filter need to be removed form the top
- Power requirements is standard 10 amp power point with timer and two outlets
- > All pipe work 40mm pressure rated pipe work
- > Refer to individual items operating manuals received.

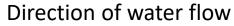




<u>Plunge Pool Recirculation – example pictures</u>










Owner Supplied items

- 40mm pressure pipe
- 40mm elbows as required
- 40mm x 45degree
 elbows as required
- 40mm x 50mm in socket reducer x 2



Normal mode water flowing to pump from pool Closed to block water from pool to allow filter removal and clean All open mode to drain excess water from the pool